

Daily Derivatives & Market Report

CONTENTS

Page No.	Particulars
2	Market Summary
3	Nifty Futures – Derivatives Snap
4	Bank Nifty Futures – Derivatives Snap
5	Activity in Nifty Options
6	What do Nifty Technical suggest
7	Derivative Analysis
8	Disclaimer

Index Trend Analysis

Pivot(Daily)	Close	S2	S1	Pivot	R1	R2	Daily	Weekly	Monthly
Nifty	10741	10599	10670	10789	10860	10979	Sell	Sell	Buy
Sensex	36473	35954	36214	36651	36910	37347	Sell	Sell	Buy
Nifty Futures	10731	10577	10654	10786	10863	10995	Sell	Sell	Buy
Bank Nifty	27034	26519	26776	27233	27491	27948	Sell	Neutral	Buy
CNX IT	15632	15380	15506	15605	15731	15829	Neutral	Neutral	Buy
CNX Midcap	15175	14944	15060	15249	15364	15554	Sell	Sell	Neutral
CNX Small Cap	5207	5115	5161	5245	5291	5375	Sell	Sell	Sell



Market Summary

Domestic Indices	Close	Points	% Chg
SENSEX	36472.9	-587.4	-1.6
NIFTY	10741.4	-177.4	-1.6
MIDCAP	13080.6	-178.9	-1.4
SMLCAP	12119.4	-270.9	-2.2
BSEFMC	10796.5	-12.8	-0.1
AUTO	15489.7	-252.5	-1.6
POWER	1843.1	-25.3	-1.4
REALTY	1871.9	-119.6	-6.0
BSE IT	15820.8	47.8	0.3
BANKEX	30538.2	-788.0	-2.5
OILGAS	12401.9	-335.3	-2.6
METAL	8200.1	-296.1	-3.5

Currency Futures	Close	Pre. Pts	% Chg
28-Aug-19 EUR-INR	79.58	79.53	0.07
28-Aug-19 USD-INR	71.83	71.60	0.32
28-Aug-19 GBP-INR	87.37	86.84	0.61
28-Aug-19 JPY-INR	67.46	67.27	0.28

Advance/ Decline	Adv	Dec	Un Ch.
NSE	348	1518	78
BSE	511	1975	111

FII/DII Capital Mkt*	Buy	Sell	Net
FII	5346	6249	(903)
DII	4967	3248	1719

^{*}NOTE: - FII AND DII data figure is provisional

Market Commentary

Indian equity markets continued their worst run on Thursday, with Sensex & Nifty crashing over 1.50% each. Key indices made a sluggish start of the day, impacted by Care Ratings' report that the ongoing economic slowdown has started hurting corporates as well, with companies reporting a sharp decline in both revenue and profit growth numbers in the June quarter. India Inc's net sales growth for the June quarter slid to 4.6% as against 13.5% for the same period last year, while the net profit growth moderated to 6.6% as compared to last year's 24.6%. The street also remained worried, amid a private report that unemployment in India has shot up to a 3-year high of 8.3 per cent, as on August 20. With the urban unemployment rate close to 10%, job seekers in the urban areas are suffering more than those in the rural areas.

In the second half of the session, benchmarks saw further fall to settle near their intraday low points, amid mixed cues from the global markets. Domestic sentiments remained pessimistic, with a report stating that the government's net revenue growth from direct taxes has decelerated sharply to 4.7% for April 1-August 15 this year as against a required annual growth rate of 17.3%, reflecting lower buoyancy in the wake of an overall slowdown in the economy. Market participants also seemed taking a note of reports that Chief economic advisor K Subramanian called for a 'mindset change' in the private sector by desisting from the tendency to grab profit and socialise losses and also seek sops in times of stress. He also said it will be only investment and not consumption that will help the economy grow.

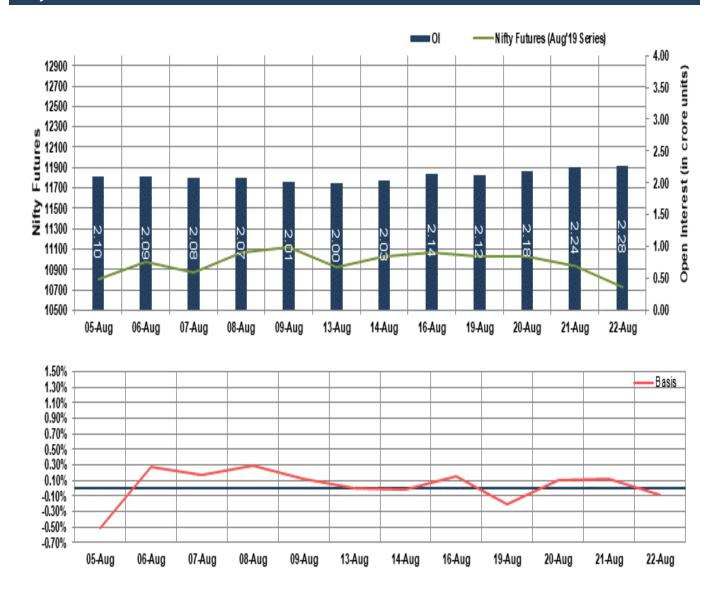
Market Turnover & FII Derivative Data

Market TO	Current	Previous	Net%
BSE CASH	3916	1969	99
NSE CASH	32956	28128	17
NSE FO	2517205	1316963	91

FII Derivatives	Buy	Sell	Net
Ind. Futures	4673.20	4916.96	(244)
Ind. Options	384606	381517	3089
Stk. Futures	13381	13506	(125)
Stk. Options	7503	7565	(61)

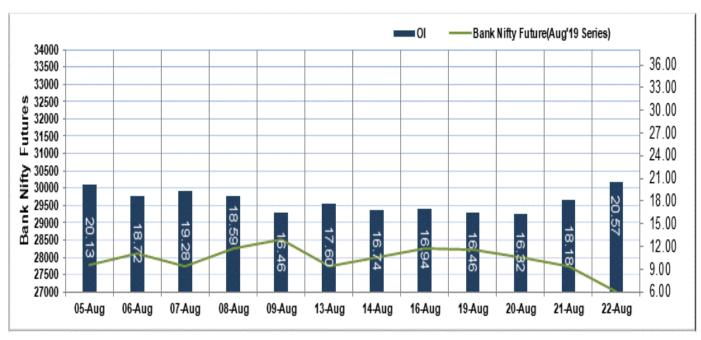


Nifty Futures





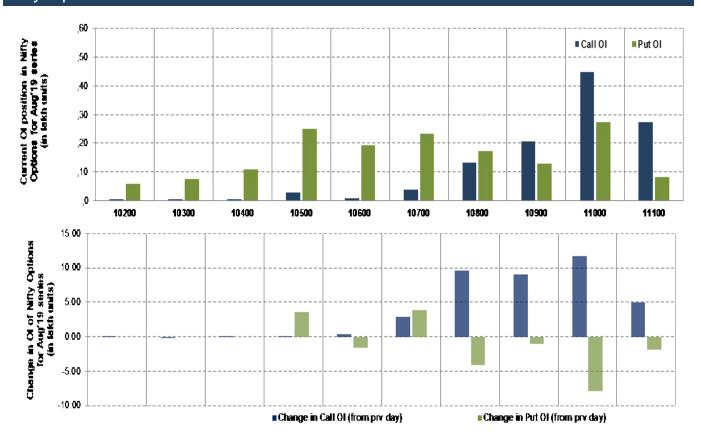
Bank Nifty Futures







Nifty Options



Note – Change in OI of Nifty Options refers to change from previous trading day Source-NSE, SIHL Derivatives Research (Institutional Equities)

- → Among Nifty calls 11,000 SP from the Aug month expiry was the most active call with an addition of 1.20 million in open interest.
- → Among Nifty puts, 11,000 SP from the Aug month expiry was the most active put with a reduction of 0.80 million open interests.
- → The maximum OI outstanding for Calls was at 11,000 SP (4.50mn) and that for Puts was at 11,000 SP (3.00mn)



Nifty Technical & Indices Levels



Nifty Cash prices have settled at 10741.35 down by 1.62 percent from the previous close. On the upper side it has resistance of 10800 and 10850 levels, while lower side it has support of 10700 and 10650 levels. Intraday traders should be cautious and take position accordingly.



Fresh Longs ↑ Open Interest ↑ Price							
Scrip	Prev. OI	Cur. OI	% Chg. OI	LTP	Price % Chg		
TORNTPHARM	4,85,500	5,23,500	7.83	1666.55	0.23		
BRITANNIA	23,81,600	23,87,000	0.23	2437.35	3.02		
-	-	-	-	-	-		
-	-	-	-	-	-		
Short-Covering → Open Interest	Price						
Scrip	Prev. OI	Cur. OI	% Chg. OI	LTP	Price % Chg		
UJJIVAN	71,79,200	67,66,400	-5.75	259.55	0.35		
DABUR	11472500	10795000	-5.91	426.95	0.14		
UBL	1248800	1169000	-6.39	1291.25	0.17		
CADILAHC	1,22,72,000	1,13,10,400	-7.84	213.95	0.02		
Fresh Shorts ↑ Open Interest ↓ P	Fresh Shorts ↑ Open Interest Price						
Scrip	Prev. OI	Cur. OI	% Chg. OI	LTP	Price % Chg		
LICHSGFIN	84,18,300	1,04,37,900	23.99	414.70	-10.03		
AMARAJABAT	12,53,000	13,20,200	5.36	599.05	-2.19		
APOLLOHOSP	12,72,000	13,36,500	5.07	1446.50	-1.56		
NMDC	3,02,52,000	3,13,38,000	3.59	79.00	-8.83		
Long Unwinding → Open Interest	↓ Price						
Scrip	Prev. OI	Cur. OI	% Chg. OI	LTP	Price % Chg		
GRASIM	1,28,70,000	1,15,83,750	-9.99	688.55	-1.42		
CESC	9,67,200	8,54,400	-11.66	756.15	-2.27		
BSOFT	31,41,600	27,54,000	-12.34	59.15	-1.50		
UPL	1,44,98,100	1,23,19,200	-15.03	518.25	-3.17		



Disclaimer:

The Information provided by SMS or in newsletter or in any document has been prepared by Shah Investor's Home Ltd (SIHL). The Information provided by SMS or in newsletter does not constitute an offer or solicitation for the purchase or sale of any financial instrument or as an official confirmation of any transaction. The information contained herein is from publicly available data or other sources believed to be reliable, but we do not represent that it is accurate or complete and it should not be relied on as such. SIHL or any of its affiliates/ group companies shall not be in any way responsible for any loss or damage that may arise to any person from any inadvertent error in the information contained in this report or SMS. This Information provided by SMS, reports or in newsletter is provided for assistance only and is not intended to be and must not alone be taken as the basis for an investment decision. The user assumes the entire risk of any use made of this information. Each recipient of this Information provided by SMS, report or in newsletter should make such investigation as it deems necessary to arrive at an independent evaluation of an investment in the securities of companies referred to in this information provided by SMS, report or in newsletter (including the merits and risks involved), and should consult his own advisors to determine the merits and risks of such investment. The investment discussed or views expressed may not be suitable for all investors. This information is strictly confidential and is being furnished to you solely for your information.

The information should not be reproduced or redistributed or passed on directly or indirectly in any form to any other person or published, copied, in whole or in part, for any purpose. The information provided by report or SMS is not directed or intended for distribution to, or use by, any person or entity who is a citizen or resident of or located in any locality, state, country or other jurisdiction, where such distribution, publication, availability or use would be contrary to law, regulation or which would subject SIHL and affiliates/ group companies to any registration or licensing requirements within such jurisdiction. The distribution of this Information provided by SMS or in newsletter in certain jurisdictions may be restricted by law, and persons in whose possession this Information provided by SMS or in newsletter comes, should inform themselves about and observe, any such restrictions. The information given or Information provided by SMS, report or in newsletter is as of the date of the issue date of report or the date on which SMS provided and there can be no assurance that future results or events will be consistent with this information. This information is subject to change without any prior notice. SIHL reserves the right to make modifications and alterations to this statement as may be required from time to time. However, SIHL is under no obligation to update or keep the information current.

Nevertheless, SIHL is committed to providing independent and transparent recommendation to its client and would be happy to provide any information in response to specific client queries. Neither SIHL nor any of its affiliates, group companies, directors, employees, agents or representatives shall be liable for any damages whether direct, indirect, special or consequential including lost revenue or lost profits that may arise from or in connection with the use of the information. Past performance is not necessarily a guide to future performance. The disclosures of interest statements incorporated in the Information provided by SMS, report or in newsletter are provided solely to enhance the transparency and should not be treated as endorsement of the views expressed in the report. The analyst for this report certifies that all of the views expressed in this report accurately reflect his or her personal views about the subject company or companies and its or their securities, and no part of his or her compensation was, is or will be, directly or indirectly related to specific recommendations or views expressed in this report.

About Us:

Shah Investor's Home Ltd (SIHL) is an ISO 9001:2008 Certified financial Services Company established in 1994 at Ahmadabad, Gujarat. Customer satisfaction is guaranteed through our diversified product portfolio, professional management and customer first attitude. SIHL was the first broking house in Gujarat with membership in National Securities Depository Ltd (NSDL) and was the first broking name providing services in NSE F&O in Ahmedabad. Today, SIHL ranks among the top most players in Gujarat in retail stock broking area with 45 branches, 350 franchisee across India and providing service to more than 1,25,000 clients.